Mizoguchi Research Group [Understanding the Role of Atom and Electron]

Department of Materials and Environmental Science

Nano-Materials Design Laboratory

Graduate School of Engineering

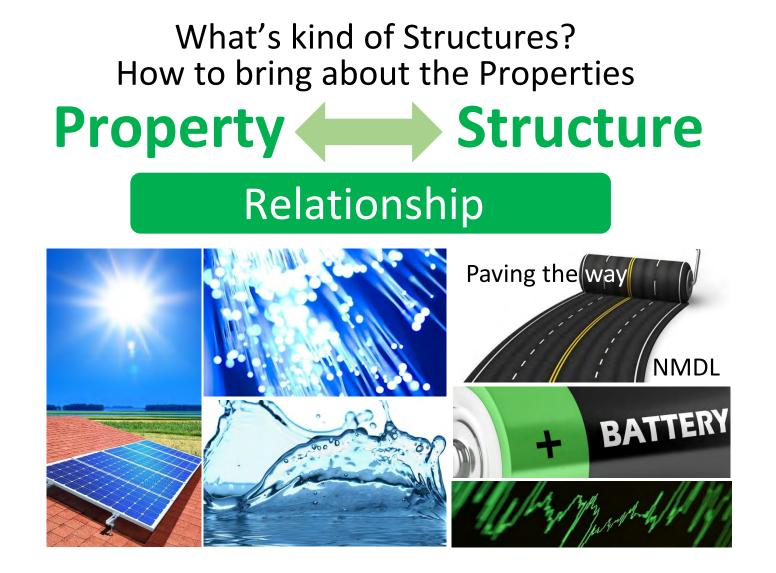
Department of Materials Engineering

http://www.edge.iis.u-tokyo.ac.jp

Materials Design

 \sim Paving the Way for Materials Design \sim

Research in Mizoguchi Research Group



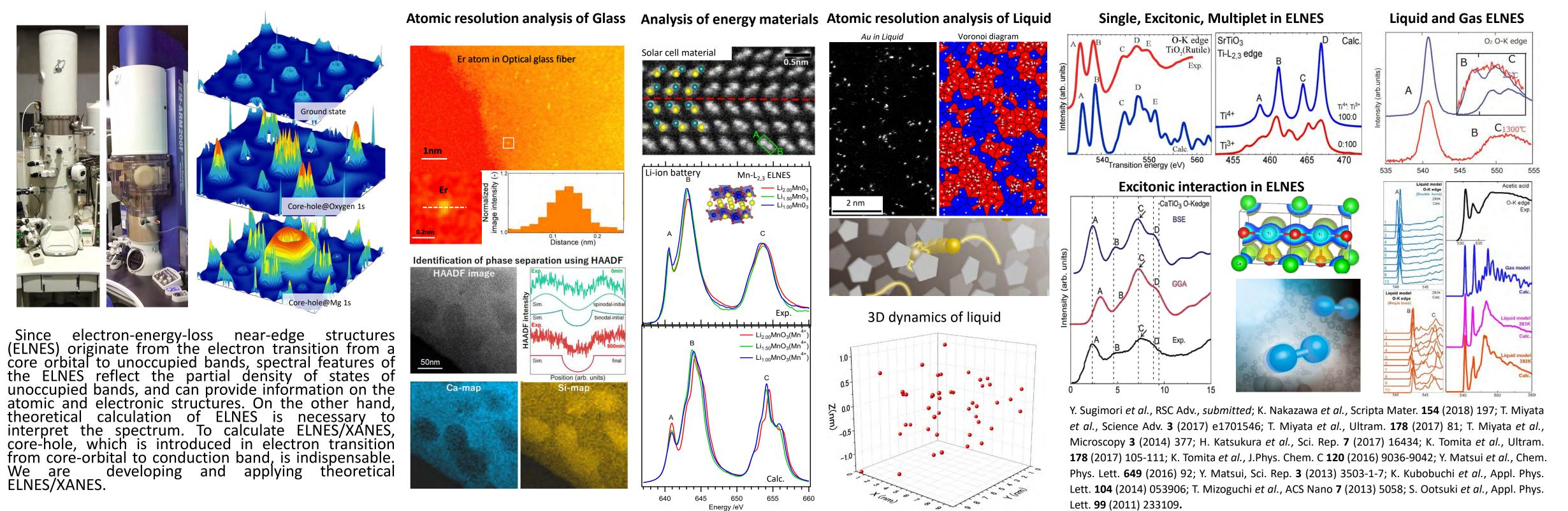
Much higher performance and higher reliability are now required to the materials to achieve further technology developments. In case of electroceramics, such as multi-layer ceramic capacitor and varistor, the size their grains in electric devices becomes smaller and smaller, ca. 1mm or less, and thus further property improvements of each grain and grain boundary are desired. To achieve this, clarification of atomic and electronic structures and finding the way to improve their properties are indispensable.

In our group, atomic and electronic structure analysis of materials are investigating by combining electron energy loss spectroscopy (EELS), transmission electron microscopy (TEM), and first principles calculation. By combining those methods, atomic and

electronic structures and their relationships to materials properties can be unraveled.

Particularly, superlattice, ionic liquid, Li-ion battery, Photovoltaic cell and electroceramics are investigated.

Seeing Atoms & Bonding

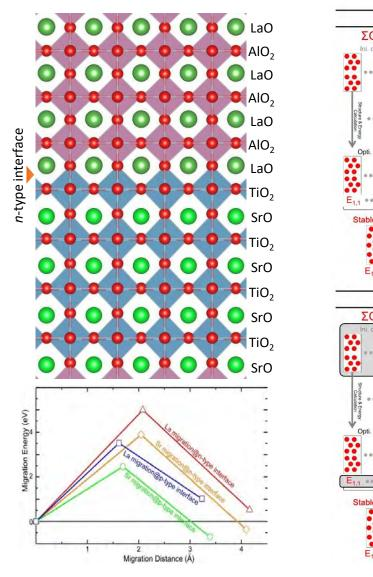


Lett. 99 (2011) 233109.

Understanding the Role of Atom and Electron in Materials

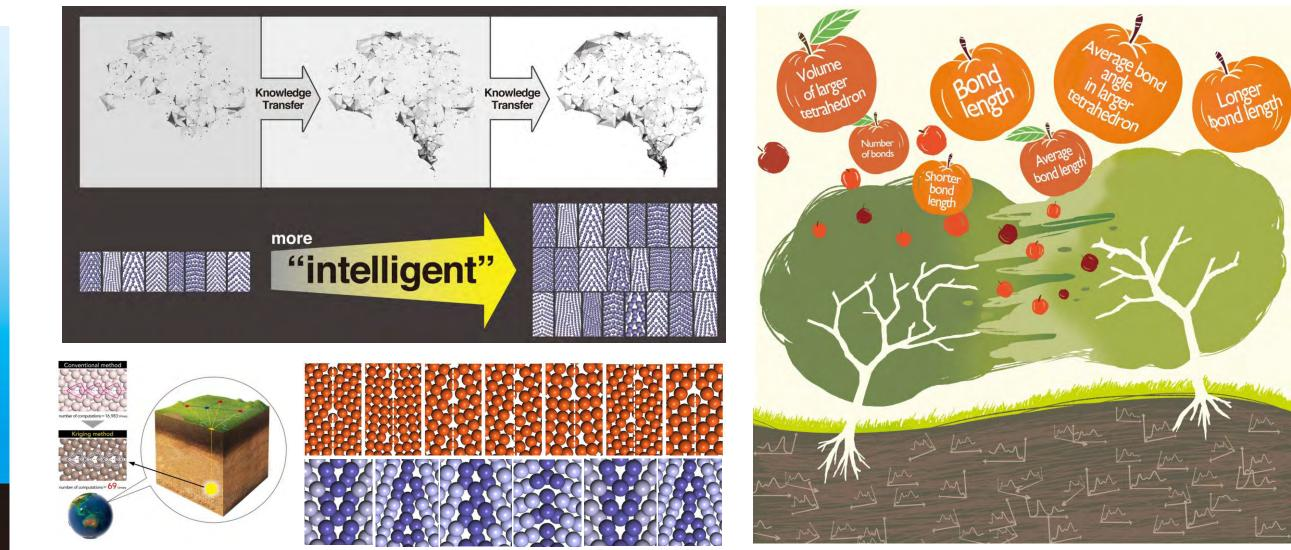
Understanding diffusion

Acceleration of materials science using Machine Learning approach



Predictor nterface structure can be predicted using predictor

Artificial Intelligence (AI) achieve 3,600 times higher efficiency



Lattice imperfections such as vacancy, dopants, and grain boundary influence the materials properties very much. To design the materials property, we investigate the atomic and electronic structure of those lattice imperfections, and attempt to pave the way for Materials Design with an aid of "Informatics" approach.

(b) Virtual screening method

A combination with information science is an indispensable direction for the materials science. We are applying such materials informatics approach to the interface. Using our method, the speed for the structure determination of the interface is significantly improved. Furthermore, new findings were also discovered by our method.

S. Kiyohara et al., J. Phys: Mater. 2 (2019) 024003; M. Tsubaki et al., J. Phys. Chem. Lett. 9 (2018) 5733; S. Kiyohara et al., Sci. Rep. 8 (2018) 13548; S. Kiyohara et al., J. Chem. Phys. 148 (2018) 241741; H. Oda et al., J. Phys. Soc. Jpn **86** (2017) 123601; S. Kikuchi *et al.*, Physica B **532** (2018) 9; S. Kiyohara *et al.*, Physica B **532** (2018) 24; S. Kiyohara et al., Sci. Adv. 2 (2017) e1600746; S. Kiyohara et al., Jpn. J. Appl. Phys. 55 (2016) 045502-1-4; S. Kawanishi and T. Mizoguchi, J. Appl. Phys. 119 (2016) 175101; T. Yamamoto et al., Appl. Phys.

Lett. 105 (2014) 201604; H. Yamaguchi et al., J. Ceram. Soc. Jpn. 122 (2014) 469; H. Yamaguchi et al., Appl. Phys. Lett. 104 (2014) 153904; T. Yamamoto et al., Appl. Phys. Lett. 102 (2013) 211910; T. Yamamoto et al., Phys. Rev. B 86 (2012) 094117; T. Mizoguchi et al., Adv. Func. Mater. 21 (2011) 2258.

